
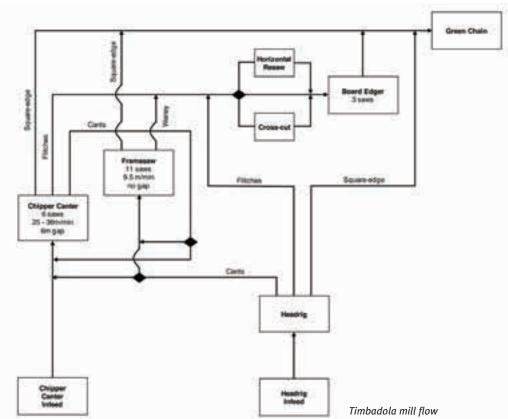
The Mohringer framesaw

The metric that matters

When the South African forestry and sawmilling company Komatiland Forests went looking for a production planning optimisation system to improve its operations, it hardly expected to find that ideal system half-way around the world. But a chance meeting with HALCO Software Systems of Vancouver, Canada, led to an interesting and ultimately very successful collaboration and a sharpened focus on "the metric that matters"





The Timbadola sawmill

Komatiland's Timbadola sawmill is located in Limpopo province, in the far north of South Africa. The mill processes pine, primarily P. patula (Mexican weeping pine) and P. elliottii (slash pine), from plantations managed by the company. The pines grow very well in this region, with a final clearfell at 30 years, and with sawlogs recovered from thinning operations as early as 12 years. The majority of the mill's production is structural products, along with some industrial and packaging, primarily for the domestic South Africa market.

The Timbadola mill has a capacity of 120,000 m³. Logs arrive at the mill in crosscut lengths from 2.7-6.6 m, with diameters from about 13-50 cm. In the logyard they are generally sorted to 2 cm diameter classes and within some diameter classes also into two length classes. The sorted logs are then fed to one of two sawmill processing lines.

The sawmill equipment is primarily European, and consists of two primary



Komatiland Forests Sales and Processing Manager, Francois de Villiers

breakdown machines, a chippercanter and carriage headrig. Cants from both machines may be processed at a downstream framesaw, and in addition cants may also pass through the merrygo-round feed to the chippercanter.

Downstream from the sawmill, kiln-dried material is destacked manually, and then processed in one of two separate finishing mills, the planermill and the VAP (value-added process). The finishing processes have significant flexibility to transform the rough-sawn products, by:

- Ripping (splitting into two or three narrower products)
- Finger-jointing to produce longer products from shorts.

The challenges

Like most of the world, South Africa's domestic timber market was impacted heavily by the global financial crisis, and this in turn had a significant impact on Timbadola's operations.

"We had made the decision to bring sawlog prices into line with international prices, making them the most expensive in South Africa," Komatiland Forests Sales and Processing Manager Francois de Villiers told *International Forest Industries.* "Because we were buying all our own logs this added to the pressure considerably and we found ourselves in an extremely challenging situation."

Like many sawmills, the production focus at Timbadola had historically been on maximising volume recovery. As timber markets became tighter, the mismatch between production mix and market demands resulted in significant increases in the finished stock inventory. Excessive inventory typically has a cost In March, the end of our financial year, we recorded our best month in the history of the mill, which was by then operating near the capacity the software suggested was possible – Forests Sales and Processing Manager, Francois de Villiers




The Timbadola mill site

much greater than just the carrying cost, as significant price discounts must ultimately be given to clear stock.

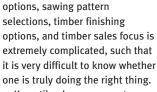
In addition to the need to better match production mix to market, the Timbadola process flow presents a number of production planning challenges, and hence optimisation opportunities. The sawmill flow is very complicated; the framesaw has a recovery advantage from curve-sawing and runs with no gap, but is very slow and has fixed saw spacings. Conversely, processing cants through the chipper-canter is much faster and gives the opportunity to set some board thicknesses. However, the gap required for setting reduces its speed advantage, and while cants are being processed no logs are processed.

The ability to rip and finger-joint in the finishing operations give significant flexibility, but each has implications regarding production rate.

Above all, as with most sawmilling operations the overall process, considering log purchase



The Timbadola mill at night



Komatiland management believed that significant benefits could be realised by developing optimised production plans that would better tie production mix to market demands, and at the same time used the capabilities of the sawmill and finishing operations in the most efficient way.

"We had been looking at optimisation systems for a few years and when the global economic crisis hit we just knew we had to do things differently," de Villiers said.

Contact with HALCO

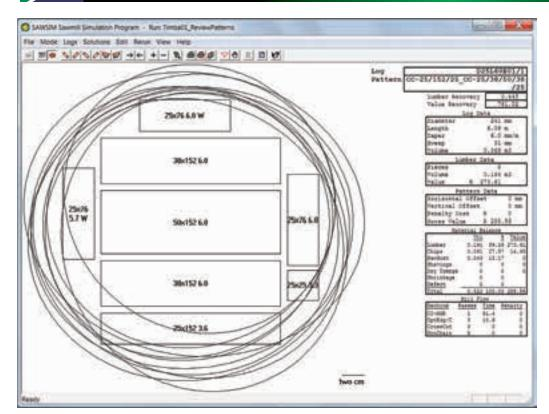
In late 2008, several Komatiland personnel including Gys Wessels, then Komatiland's head of strategy and planning, and Francois de Villiers, head of marketing and processing, were in North America. While in eastern Canada, they were introduced to J.D.Irving, a long-time HALCO client. And while the HALCO optimisation model in use at J.D.Irving is somewhat different (it considers log sorting and allocation from many forests to feed multiple sawmills, chip mills and pulp mills), the Irving personnel assured Komatiland that HALCO had the expertise to optimise 'from the log to the customer'.

"We'd been looking around on the internet for optimisation companies and had seen the HALCO name appear," de Villiers explained. "We also were in touch



A South African pine tree

SAWMILLING – OPERATION FOCUS



66

We had been looking at optimisation systems for a few years and when the global economic crisis hit we just knew we had to do things differently – Francois de Villiers



SAWSIM® plot of Timbadola chipper-canter pattern

with a consulting group who had recommended HALCO and then we were introduced to J.D.Irving – everything was pointing to HALCO."

From eastern Canada the Komatiland personnel were travelling to Vancouver to attend a conference, and so the companies met.

Fast-forward to early 2011, and after some corporate changes at Komatiland they were again ready to address the Timbadola mill operation challenges, and so made contact once again with HALCO.

HALCO Software Systems has

been around for many years; in fact they will celebrate their 25th anniversary next year. HALCO is perhaps best known for the SAWSIM Sawmill Simulation Program. And while the majority of its work is in North America, they are no strangers to international projects, including one previous project in South Africa.

The proposed solution: linear programming optimisation

The solution proposed by HALCO to Komatiland was the SAWSIM-LP Production Planning Optimisation System. SAWSIM-LP combines the



Logs en route to the mill



The mill's optimised edger

SAWSIM program with linear programming optimisation in a fully-integrated application.

"Linear programming (LP) is a widely-used mathematical method to determine optimum allocation of raw materials and production methods to optimise the overall profitability of manufacturing processes," HALCO Principal Brad Turner explained to *IFI*. "It is attractive for applications such as this because it is simple, robust, and can handle large, complex problems."

While linear programming has been employed most heavily in industries other than wood products, notably in the petrochemical industry, the industry in which it was first applied was in fact the wood products industry. Leonid Kantorovich, a Russian mathematician, was given the task of optimising production in the Soviet plywood industry in the 1930s, and in the course of this work invented the technique today called linear programming. For this he was awarded the Nobel Prize in Economics in 1975 – the only winner of this prize ever from the USSR.

The metric that matters

In a complex operation like a timber mill, with many interrelated functions (log procurement, sawmill operations, finishing

SAWMILLING – OPERATION FOCUS

Optimisation Analyst Kira Ross



possible sawing pattern to each log class, along with the processing time requirements in each machine centre.

The final development stage was the LP model development. The LP solution combines the SAWSIM results with data defining such things as:

- The log mix to be processed in the mill (this data is drawn from the mill's log scale database system)
- Processing time constraints, including consideration of overtime availability and cost
- Yields of finished products (size, length, and grade), from application of each 'finishing method' (simple planing, planing plus ripping, finger-jointing, etc) to each rough-sawn size and length
- Timber and by-product sales prices
- Constraints on the timber mix that may be sold.

Defining the timber sales mix constraints is critical to the optimised production plan matching market demands. The constraints were defined to allow specification of the minimum/maximum sales mix percentages by size, and by length (shorts versus longs) within each size, in three markets: local to mill, domestic South Africa, and export. Separate sales prices are also specified by market.

While the SAWSIM-LP system software was fully developed prior to the project, every application is different, and program modifications were required to suit some Timbadola-specific requirements. For example, modifications were required to support the Timbadola log sorting methods, with some diameters sorted by length, others not. This ensured that the optimised production plans developed by the system could be implemented in practice.

"Brad told us that we made

It's important to recognise, however, that none of these metrics on their own directly reflect the metric that really matters – profit – HALCO Principal, Brad Turner



Greenchain stacking

operations, and timber sales), many metrics are applied to measure the performance of each function. For example, delivered log cost for log procurement, and per cent recovery for the sawmill operations.

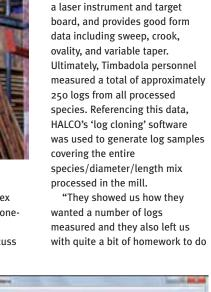
"It's important to recognise, however, that none of these metrics on their own directly reflect the metric that really matters - profit," Turner emphasised. "For example, buying smaller logs may reduce the delivered log cost, but if they reduce production rate, recovery, or the ability to recover highervalued wider products, it may not be the right decision. Similarly, a singular focus on recovery or production rate in the sawmill will be for naught if the resulting production mix is not saleable."

A fundamental component of an LP model formulation is the objective function, which is the function to be maximised in the optimal solution. In SAWSIM-LP, the objective function is income before fixed costs. The beauty of the LP solution is, therefore, that it cuts through all the complexity to produce a coordinated, operations-wide solution that maximises the "metric that really matters".

Project development

Before submitting a final project

proposal, Brad Turner and Alex Gerbrandt of HALCO made a oneweek site visit to meet with Timbadola mill staff and discuss



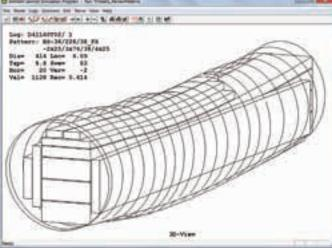
scanners, a manual measurement

procedure was required to collect

measurement procedure includes use of tape measure, calipers, and

data on the typical log form

characteristics. The HALCO



SAWSIM[®] plot of headrig + framesaw pattern

the mill operation in detail. The week spent at the mill guesthouse also allowed them to become very well acquainted with the traditional South African 'braai' – grilling meat over the glowing coals of an open wood fire.

Also while on site, the Timbadola staff was trained in HALCO's log measurement procedure. As the current mill does not have full-profile log with other subspecies of pine that we work with to form a proper database that shows what we're dealing with and feeding into the mill," Komatiland Analyst Dawie Steenkamp recalled.

The next step was development of the SAWSIM model. SAWSIM is very flexible and can accurately model the processing of logs in virtually any sawmill. Within a SAWSIM-LP system, SAWSIM is used to generate the yield data: the rough-sawn product yields produced by applying each more changes to the software than any other customer they'd had," Optimisation Analyst Kira Ross said. "That was mainly because of our mix of products and grade, I think.

"The software was originally set up to run bi-monthly or quarterly but we actually wanted to run it on a more regular basis because our production planning sometimes varied over a week or even a day depending on what logs are coming in. We made alterations to run the HALCO system on a shorter term basis to determine the exact cutting patterns, which took a lot of work.

"This also helped us to calibrate the system because if you're planning over a shorter time you can compare your results a lot sooner, which allows you to fine tune it even more and over a shorter time.

"The other main thing we changed was to allow us to look at our log intake history because that allowed us to calibrate what we would cut in the future by referring to this database. This works in two ways: the previous month is often an indicator for what will be coming in the current month; and the intake can be managed against what is already in the logyard to deliver on customer orders."

The SAWSIM-LP solution is presented in the form of reports, from which operating plans can be made:

- Sawing patterns to be used for each log sort, for sawmill planning and scheduling
- Finishing operations to be applied to each rough-sawn product, for dry-end planning
- Timber sales mix summary, to give direction to lumber sales personnel.

Implementation and results

Turner returned to South Africa for a week-long implementation and training session (and more braai ...). During the session, initial system runs were conducted and results were reviewed by the Komatiland management group. The process led to various data refinements and several 'on-thefly' model revisions.

"The session was quite intense,

but by the end the model was ready for handover," Turner said. "While Timbadola's equipment may be far from state-of-the-art, the skill of the Komatiland analysts, in particular Ross and Steenkamp, is without question world class. This, along with the commitment from upper management on down to the mill crews to embrace and implement change has been key to the project results."

Komatiland was equally glowing in its assessment of Turner and his team over that period and throughout the whole process in general.

"They spent more than two weeks with us on site learning about out our process and our people," Ross said. "After that, we kept in touch with email and we found that they were able to give us really good, individualised support in that way.

"There were sometimes problems that they hadn't encountered before because of the specific issues with our mill but they were happy to work through those to find solutions – they had remote access from Canada, which helped."

And what of those results? "We were told that most

their investment within six months," de Villiers said. "We felt if they could achieve that at Timbadola, which was making a loss, we'd be beside ourselves.

"Initially, the program came back with results that seemed counter-intuitive to us, such as saying the mill could produce 50% more than current capacity and more profit would be made with a



Products are destacked in the drymill

different product mix.

"But we couldn't do worse so we committed fully in November last year and, despite a few breakdowns, made a big enough profit to pay back the project cost in two months. December and January are traditionally low months but in March, the end of our financial year, we recorded our best month in the history of the mill, which was by then operating near the capacity the software suggested was possible."

In addition, this production was in sizes demanded by the market, resulting in an increase in average



Linear Programming is attractive for applications such as this because it is simple, robust, and can handle large, complex problems – Brad Turner



Fingerjointing remains an important part of the process at the Timbadola mill

sales value and a decrease in finished stocks. These improvements resulted primarily from improved sawing pattern selections, which enabled production of in-demand products while managing the complex flow constraints of the sawmill.

Turner said the SAWSIM-LP system had provided a structured and systematic way to make ongoing routine production plans,



SAWSIM-LP reports: sawmill production planning and income statement

SAWMILLING – OPERATION FOCUS

			Loginge	100	3.0+	Site.	4.3m	481	5.00	\$30	680	744	
Ruthere	148	LayOu.	Service Sectors 1		100	100	100	100	14	- 144		100	
AnkONT.Per	70-846849	15/1	CC, State		100		1.1					100	
and Til Part	Termedities	Then	Test		12				1	1.5		100	
And D.L.Par	Treater	The .	OC.BenR	-	-	100.0	114						
and Dig Part	Treasur-	Mer.	0014.008	30	म		- 48.			-	-		
Avei(012, Part	Treater	Dee	02114/93/85/86	PNB .	122	112	100	84				306	
Anson Party	Testaday	Sheet.	Note:		30					2.690		1,1000	
aniO12.Per	Tribada	1901	05.3mm		2004	- 555	1.588	1,400	87	1.962	5.048	SME	
AMERE PAR	THE OWNER OF	Then -	Tene .	DIN	1986	1.048	1,400	87	UNP	1.048	3.940		
Analysis Part	706408	Det .	C.Bull		100	1		40.		1.80	UDE	4.780	
anethic Part	Tertantite	2504	位/起作者	124	- 201	1000	100	1	2.55	and the second	0.000		
anality for	Trendster .	then .	2000	201		87	100		1.80	UN	1,5787		
and the Pari	Trapas	. Don	02,50400	362	-	55	40.	406	1,040	1,00	-1.54		
and/LPat.	Termina .	Dox .	Test		.83			- 601	406	UND .	100	-1.508	
AND PARTY AND	Treates.	2540	CEO14,DEM		194		- 10	10	218	479.	- 10 275	1,700	
And D.L.Pan	Treater	2hm	02114/53/55/58/58		- 84	-40	147	145		39		1,004	
and/ULPan	Termandane.	Zine 1	100			100			318	100	1.00	AME.	
and U.P.M.	Treater	Det .	02-192,75-39-99-50-99-525		1	1 M.			1	100	400	- 108	
And U. Part	Texturdate	Det	8487890503958988		- 10	18	20	175	187	. 80	57	1.196	
unsitit Part	Transmi	Zien	858152917525555555		1	- M.	10	42	38	192		-	
and/ property	Terminal Inc.	Det	Test Long Column			- 82	10.00	- 279	18	- 84	100	12747	
Analog Par	Termatities	Der .	0.027532943	44	- 12	1.00	-86	548	342	. 705	LNB		
ansight_Par	Tetadate	280	85-W19196/5-D	BY00855						- 74		100	
aneOrt2.Per	Texaster	Der	7.04		10	- 10	100	100	100		798	110	
and the Part	COLUMN 1	Operation Rolf-Center Materia Taxe Timestoon				100	Jan 2012 Pan						
1442012,Part	Connector					003	Lines			Mage			Revenue
anal012.Par	-				Contractions	_							_
and/org.par-			and a second second	A	Married Street	-			-		4 8 6 8		12102-006
and the Part			Selen Larther	2005	Revenue		nđ 👘				4,968		
unedit. Part			Salies Lumber	Sales	Prang.		ed.				4.968		-623.544
and T. Par	Trebuilds	Out.	Person Chun	Tales.	Revenue		ed.				2.154		305.34
	Tertaklis	Barriel	ets Orfestan	Sales -	Revenue	-	ed.				4.138		
AND PROPERTY.	Treatie			Raban .	Rearies		her-				7,804		9478
				See.		-	ent.				7,085		2.3
Ansiti Par	Trebolitie				Rouna	-							
and the fun	Terbolos			Logent	Materials	1.0	nd .				10,500		-1,000,000
anality Par	Tretaction	Second	Linter	Condry	Other -		mù .				- A.		-12415
analit Par	Tertokle	Same	Teeffirm	Podution	Feetfast		Month				1		-1,00,00
Long Did Part	Treatos		Fuelling	Productor	Function		Murth				1.18		-101,000
analysis has				a second s		-					- 10		-37.88
WARTS PAR	TirrEadola		les	Production	Oter		Hours						-30,00
Parent late	Tertackfa	No.	Sea.	Podeter	Oter		Heurs				466		
	Terbolizio	University	THE LATER	Pendlafivering	Materials		nd.				136		104/675
	Treatio	Unfinis	ting Tree	Polyton	Ofw .		Hours				180		-UEM
	1000000			States where the	Internation:		122.00				1 370		-
	-	_			-	_			_			_	

62

The software was originally set up to run bi-monthly or quarterly but we actually wanted to run it on a more regular basis because our production planning sometimes varied over a week or even a day depending on what logs are coming


> in – Optimisation Analyst, Kira Ross



allowing the mill to respond to changes in the marketplace. And so the improvements won't be a "one-time shot". The mill remains profitable today.

In addition, the system is truly a model of the entire operation, from logs in through to finished product sales. It is therefore useful for producing annual budget plans, and for capital project evaluations. "In August this year, we got back in touch with HALCO to help us with the design and optimisation of our current project that should see a doubling of production at Timbadola," de Villiers said.

And so Komatiland is now using the system to model the benefits from some capital project plans, to push the mill performance – and the metric that matters – even further.



The finished products are varied and service a wide range of clients



Whatever your mill... Maximize profit by resolving trade-offs between recovery, production rate, and value

